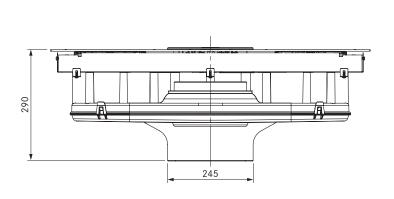
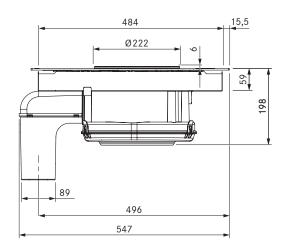
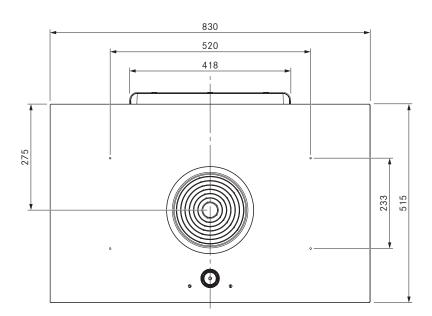
BFIA

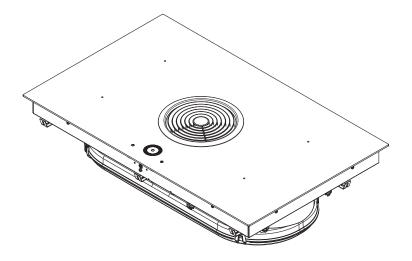


BORA surface induction glass ceramic cooktop with cooktop extractor - exhaust air









BORA BasicBFIA BORA surface induction glass ceramic cooktop with cooktop extractor – exhaust air



BORA

BORA surface induction glass ceramic cooktop with cooktop extractor - exhaust air

Technical data	
Supply voltage	380 - 415 V 2N/3N
Supply voltage	220 - 240 V
Frequency	50 Hz
Maximum power consumption	7.6 kW (4.4 kW)
Fuse protection / power supply	3 x 16 A
Fuse protection / power supply	2 x 16 A
Fuse protection / power supply	1 x 32 A
Dimensions (WxDxH)	830 x 515 x 198 mm
Weight (incl. accessories/packaging)	Approx. 25 kg
Surface material	SCHOTT CERAN®
Cooktop	
Front cooking zone size	205 x 230 mm
Front cooking zone power	2100 W
Front cooking zone power setting	3700 W
Rear cooking zone size	205 x 230 mm
Rear cooking zone power	2100 W
Rear cooking zone power setting	3700 W
Power levels	1 - 9, P
Extraction system	
Maximum air volume	697.3 m³/h
Maximum static pressure	372 Pa
Connection on the exhaust side	BORA Ecotube
Power levels	1 – 9, P

Cooktop

- Automatic heat-up function
- Bridging function
- Power setting for all cooking zones
- Timer function
- Residual heat display
- Pan size recognition
- Pause function
- Heat retention function
- Childproofing feature
- Safety shut-down
- Power management is only possible at the front or rear on each side

Exhaust system

- Energy-saving fan (EC motor)
- Freely adjustable power control
- Automatic cooktop extractor function
- Automatic after-run
- Safety shut-down
- Interface for external devices via Home In or Home Out
- Power setting

Scope of delivery

- Surface induction glass ceramic cooktop with BFIA cooktop extractor
- Stainless steel grease filter
- BLAVH horizontal exhaust air extension
- Mounting straps
- Sealing tape
- Glass ceramic scraper
- Cable routing clips
- Height adjustment plate set
- Operating and installation instructions

Planning instructions

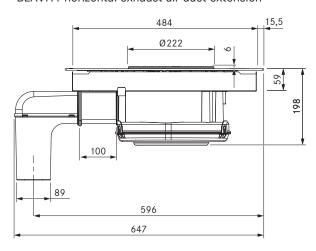
■ Basic cooktop extractor system can be combined with the sockets USTF, USTE, USTJ, USTG and USTL

Accessories

- BFF stainless steel grease filter
- BFIED air inlet nozzle
- BUSU recirculation conversion set
- UDB25 sealing tape
- UGPI1 grill pan
- BKR830 cooktop frame
- BLAVH1 exhaust air duct extension
- Please note that induction-compatible cookware must be used on induction cooktops
- The connection cable must be provided at the installation site
- Front power socket
- Max. exhaust channel length: 6 m (max. 10 m possible with the additional duct fan)

Installation option:

BLAVH1 horizontal exhaust air duct extension



Duct connection dimensions:

BFIA with BORA Ecotube duct connection

