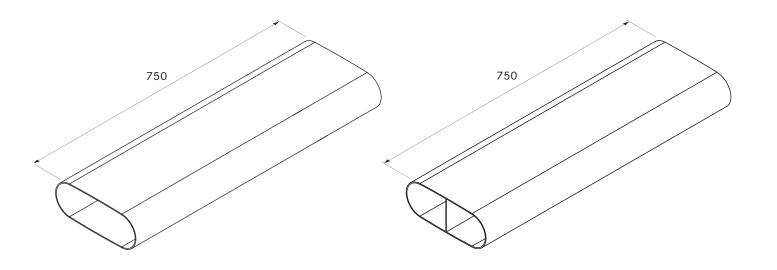
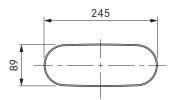
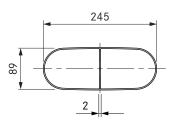
EFS750/1



BORA Ecotube shallow duct with a bar 750mm







Technical data

Dimensions (width x depth x height)	245 x 750 x 89 mm
Weight	1.6 kg
Material property	B1 according to DIN 4102-1

Product description

- Optimal extraction performance with the lowest possible noise level

- own duct system Full flexibility in the exhaust ducting 100% tight without additional taping
- Individually shortenable
 Polished inner walls and oval cross section
 Complete BORA system

Technical data

Dimensions (width x depth x height)	245 x 750 x 89 mm
Weight	1.7 kg
Material property	B1 according to DIN 4102-1

Product description

- Especially suited for installation in the floor structure
- Optimal extraction performance with the lowest possible noise level
- own duct system
 Full flexibility in the exhaust ducting
 100% tight without additional taping
- Individually shortenable
- Polished inner walls and oval cross section
- Complete BORA system